


fiddle, piano party game, circle dance

Old Brass Wagon

Want to go a-courtin' but not allowed to dance? Well then, try this once popular "party game" as a way to get to know each other.



Just what is an "old brass wagon?" It probably wasn't a wagon made of brass. It might be a brass cannon (a different version of this song), or it might refer to the shape made when people cross the circle during the dance tracing the spokes of a wheel. Whatever it is, this song/dance are part of the party dance tradition from the time in American history when cards and dancing were frowned upon in much of polite society. Young people wanting to get to know each other would meet at homes and play games ---games with music and hands touching, but allowed as children's play.

In traditional square dancing, one person CALLER- sings out the kinds of moves to be made woven Try Some
into a song. This dance doesn't have much of a song attached to it, but it does have plenty of space to allow the CALLER to change the moves. Tired of "swing oh swing", try "stamp your feet" or "sway your hips"! If the CALLER has a good strong voice, then the moves may be left as a surprise which will mean the dancers need to be listening as well as moving to keep up to the beat.



Music & Movement/Dance Pioneer Dance Formation: circles of 3 to 8 dancers

Play a little bit of the sing-a-long version of Old Brass Wagon. Stop it and ask: "Does anyone know what kind of music this is?" (square dance, pioneer dance) "Yes, its dance music. The singer is the caller in the dance, calling out the instructions to the dancers. "Circle to the left" is dancers join hands and move to the left around the circle (usually side step but any movement will work), then "circle to the right". Let's try it."

Probably easiest to assign students to groups, then ask the groups to make circles. Dance the first two verses. Note: there is an interlude between each verse giving students a chance to stop and get ready for the change in step. When done "for real" the verses would follow one immediately after the other.

Teach the remaining steps. Try the whole dance.

"in and out" dancers 4 short steps in to centre of circle, raise hands dancers 4 short steps back out (repeat)

"do si do" dancers drop hands, cross own arms, pass right shoulders with another person, until verse ends with dancers in circle again

"promenade home" two dancers join hands both dancers walk around circle clockwise Dancers often learn the words to music while dancing --a form of learning by immersion.

Comment on what was done well. If it went smoothly add clapping while standing still during the interludes, and try again.





20

R

Time to get up and moving around and back to the pioneering theme. Ask students the names of the pioneering songs learned in the last lesson. Remind students that they've already learned a pioneer Focus on the moving with the music. By this time of year, most students should be moving easily with the beat. Watch for who is still having difficulty co-ordinating with the beat during the dance. If there are a number of students -- talking about the beat doesn't usually help. More time needs to be spent walking, clapping, swaying, etc. to the beat when singing songs.



Dance and Sing-a-Long with Recording **Old Brass Wagon**



Just what is an "old brass wagon?" It probably wasn't a wagon made of brass. It might be a brass cannon (a different version of this song), or it might refer to the shape made when people cross the circle during the dance tracing the spokes of a wheel. Whatever it is, this song/dance are part of the party dance tradition from the time in American history when cards and dancing were frowned upon in much of polite society. Young people wanting to get to know each other would meet at homes and play games ---games with music and hands touching, but allowed as children's play.

In traditional square dancing, one person -- the CALLER- sings out Try Some
the kinds of moves to be made woven into a song. This dance doesn't have much of a song attached to it, but it does have plenty of space to allow the CALLER to change the moves. Tired of "swing oh New Moves! swing", try "stamp your feet" or "sway your hips"! If the CALLER has a good strong voice, then the moves may be left as a surprise has a good strong voice, then the moves may be left as a surprise which will mean the dancers need to be listening as well as moving to keep up to the beat.

Enjoy the Repertoire

Student Choice of Song or Dance





Old Brass Wagon

Key G, first note do(G) a cappella count-in: 1 2 Circle...

Square Dance Traditional arr: LJ Clare


allegro




Cir-cle to the left, old brass wag-on,




Cir-cle to the left, old brass wag-on,




Cir-cle to the left, old brass wag-on,




You're the one my dar - ling.

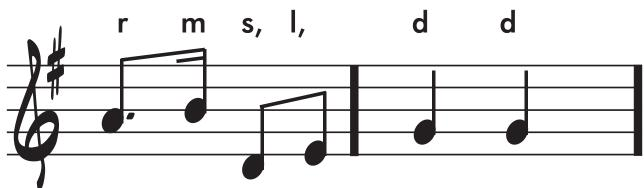




Cir-cle to the left, old brass wag-on,



Cir-cle to the left, old brass wag-on,



You're the one my dar - ling.

Old Brass Wagon

Key G, first note do(G) a cappella count-in: 1 2 Circle...

a cappella count-in: 12 Circle. allegro

Square Dance Traditional

arr: LJ Clare

